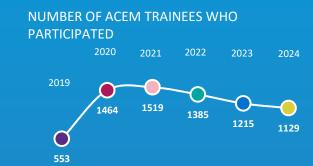


2024 Medical Training Survey

Australasian College for Emergency Medicine

INTRODUCTION

The Medical Board of Australia's Medical Training Survey (MTS) is a national, profession-wide survey of doctors in training in Australia. This infographic is for Australasian College for Emergency Medicine (ACEM) for which 1,129 trainees responded to the survey. It is confidential and generates data used to strengthen medical training in Australia. The MTS is conducted annually with doctors in training, with 2024 being the sixth year.



84%

SAMPLE PROFILE





48%

1% Non-binary

0% I use a different

3% Prefer not to say



35.4 years Average age of participant



Aboriginal and/or Torres Strait Islander trainees



Average PGY



4.2

Average years in college program



69%

Worked full time



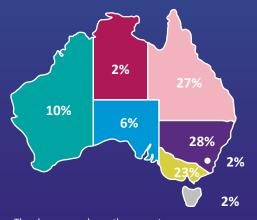
Working at hospital



3% Identify as having a disability

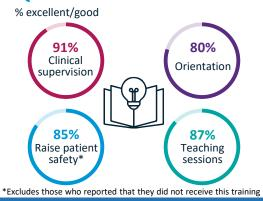


34% Are carers/parents



The above map shows the current term/rotation or placement % by state.

QUALITY OF TRAINING



70% OF TRAINEES

HAD A HEAVY / VERY HEAVY WORKLOAD **IN SETTING**



worked more than 50 hours per week

35% OF TRAINEES

86% OF TRAINEES

HAVE RECEIVED TRAINING ON HOW TO

PROVIDE CULTURALLY SAFE CARE

RECOMMEND TRAINING

Strongly agree/agree they would

recommend their current training position to other doctors

HAD ACCESSED FLEXIBLE **WORK ARRANGEMENTS**



Strongly agree/agree that their college supports flexible training arrangements

1 IN 3 TRAINEES

EXPERIENCED AND/OR WITNESSED BULLYING, HARASSMENT, SEXUAL HARASSMENT, DISCRIMINATION AND/OR **RACISM**

EFFECT OF EXPERIENCING BULLYING, HARASSMENT, SEXUAL HARASSMENT, **DISCRIMINATION AND/OR RACISM ON MEDICAL TRAINING**

| 29% | 379 | % | 17% | 12% | 5% |
|--------------------------------------|--------------------|-----------------------------------|-------------------|-----|----|
| ■ No effect ■ Major effect | ■ Minor ■ Unsur | | ■ Moderate effect | | |
| 35% Reported the incident they | | 34% Reported the incident they | | | |

ASSESSMENT

% total strongly agree/agree



87% ▼

The exam(s) ran smoothly on the day



83%

The exam(s) were conducted



24%

They received useful feedback about their performance in the exam(s)



40%

The feedback was timely